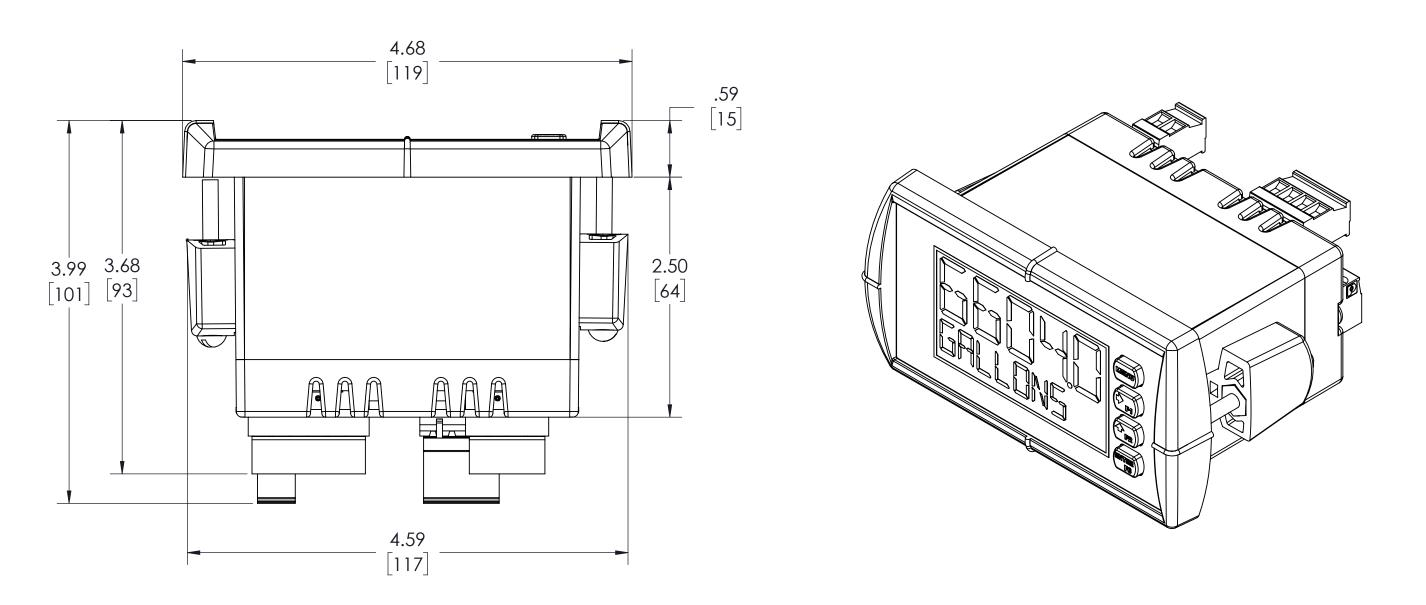
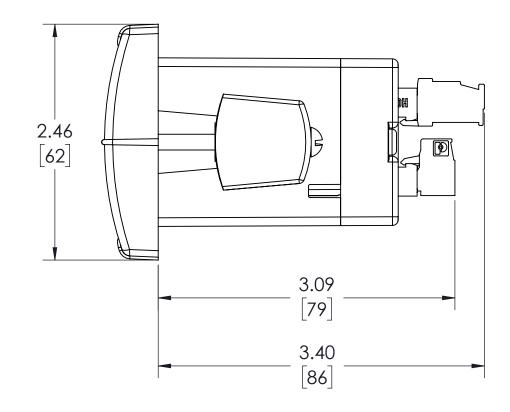
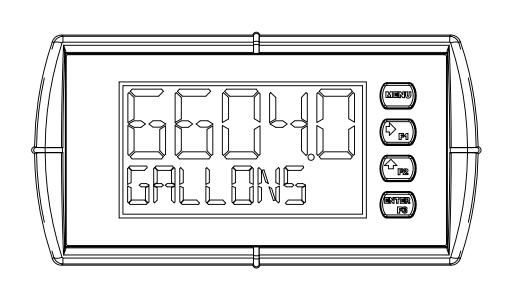
BOTTOM VIEW



SIDE VIEW







NOTES:

- NOTES:
 DIMENSIONS ARE IN INCHES [mm].
 PD6604-L5N IS SHOWN. REAR TERMINALS MAY VARY WITH MODEL NUMBER.
 MOUNTING BRACKETS ARE REPRESENTATIVE ONLY, SIZE AND LOCATION MAY VARY BY INSTALLATION.
 INTERNAL ELECTRONICS AND MOUNTING GASKET NOT SHOWN.
 RECOMMENDED 1/8 DIN INSTALLATION CUTOUT SIZE OF 3.622" x 1.772" (92 mm x 45 mm) (W x H).
 ALLOW AT LEAST 4" BEHIND PANEL FOR WIRING.
 PANEL THICKNESS 0.04" 0.25" (1.0 mm 6.4 mm).
 RECOMMENDED MINIMUM PANEL THICKNESS TO MAINTAIN TYPE 4X:
 0.06" (1.5 mm) STEEL PANEL
 0.16" (4.1 mm) PLASTIC PANEL

REAR VIEW

